#### **Graphical User Interfaces**

Corky Cartwright Vivek Sarkar Department of Computer Science Rice University

#### Acknowledgments

- "GUI programming" slides, U. Virginia
  - www.cs.virginia.edu/javaprogramdesign/slides/5.0/gui.ppt
- UTEP course, Advanced Object-Oriented Programming, Fall 2009

www.cs.utep.edu/cheon/cs3331/notes/gui.ppt

#### Human Computer Interaction

#### Original computer interfaces

- Sequences of numbers/characters:
  - punch cards
  - paper tape
  - console switches and lights
  - line printers
  - magnetic tape
  - typewriter terminals (teletypes)
- Original interactive interfaces were based on sequential streams of characters
- Well suited to "console-based programming" which focuses on sequences of text input and output Unix shell (bash) Windows command line

COMP 211, Spring 2010

Text processing template in Console-based programming

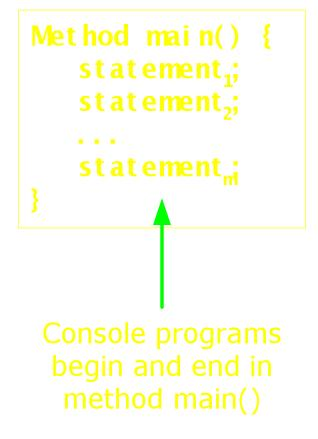
```
while (! input.endOfFile) {
    read input;
    process input;
  }
```

Sometimes end-of-file is handled as an exception:

```
while (true) {
   try {
     read input;
     process input;
   }
   catch(EOFException e)
   { break; }
```

COMP 211, Spring 2010

#### Console program



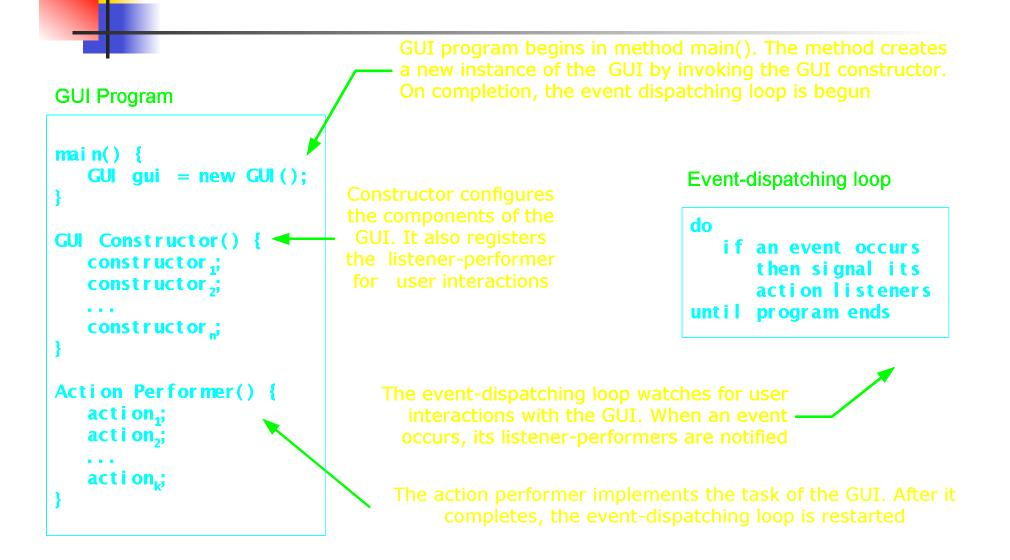
#### **Graphical interaction**

- Labeled buttons
- Text boxes for character input
- Mouse actions for selection, cutting, pasting, tracking/drawing
- What is the programmatic interface for graphical interaction (*i.e.*, what does the program receiving graphical input see)?

A sequence of *events* 

• What are events?

#### **GUI-based programming**



### **Event Handling**

- Mechanism to write control code
- Composed of:
  - Event
  - Event source
  - Event listener (or handler)

## Event Handling (Cont.)

- Event
  - A way for GUI components to communicate with the rest of application
  - Implemented as instances of event classes (e.g., ActionEvent)
- Event source
  - Components generating events
  - Examples: buttons, check boxes, dialog boxes, mouse canvases, etc.

### Event Handling (Cont.)

- Event listener (or handler)
  - Objects that receives and processes events
  - Must implement an appropriate *listener* interface
  - Must inform the source its interest in handling a certain type of events (by registering)
  - May listen to several sources and different types of events

#### What are Events?

- In an OO language, they are objects describing graphical inputs.
- A GUI (graphical user interface) library defines and supports the event system.
- The nitty gritty systems level code supporting the event library is based on interrupt-handling in the operating system (Comp 221, Comp 421)
- From the perspective of high-level language programming, events are are simply the elements of a much richer input stream.
- Very close connection between text processing and event processing

COMP 211, Spring 2010

#### **Event Processing Template**

```
while (true) {
  get next event;
  process event;
}
```

- Processing event may terminate application. The event may be "close this application"; code simply performs any necessary clean-up and breaks.
- This event processing template is performed in a single dedicated *event dispatch thread*

#### Simple GUI Threading

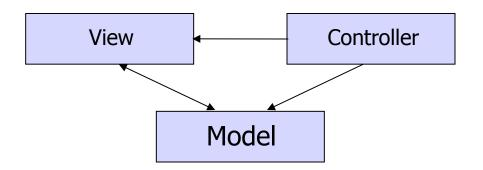
- How do GUI events get recognized and processed?
- A GUI system requires a dedicated thread that performs the event loop we showed earlier:

```
while (true) {
   get next event;
   process event;
}
```

- How do we avoid perils of multi-threading? The event thread is started by the GUI library when the GUI is activated. Prior to that time, no event handling thread exists.
- In the Model-View-Controller pattern, the controller usually dies immediately after activating the GUI so there is never more than one thread executing in the program (unless the GUI code introduces new threads)!

The Model View Controller pattern for Graphical User Interfaces (Section 3.1.1 of EOOPD notes)

- Three components
  - Model (core application with no external interface)
  - View (one or more graphical frames that interact with the user)
  - Controller ("main" program that constructs model and view, and links them together)



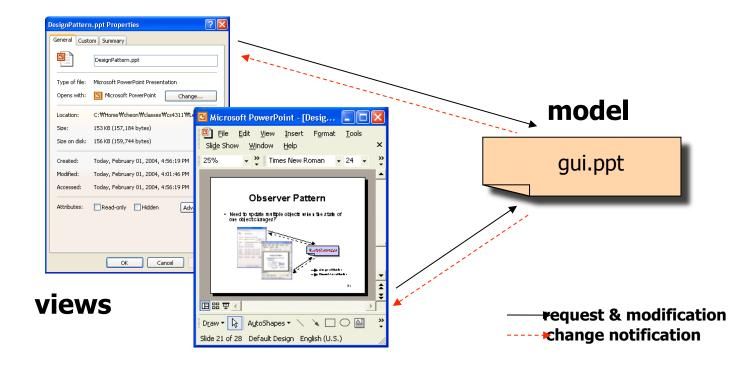
#### MVC startup sequence

- On startup, the controller (which in sophisticated uses of MVC should be an object) runs.
- The controller creates the model (which should be structured as an object) and the GUI (called the "view") which is also organized as an object (*e.g.* a JFrame)
  - The GUI includes an event-handling thread which is sometimes referred to as the "GUI thread" or "event thread".
- The controller links the view to the model by attaching listeners (commands) to GUI elements (buttons, etc) that are run when that GUI element is activated. The listener code performs some action on the model. The model is passive; it does not talk to the GUI.
- In simple uses of the MVC pattern, the controller activates the GUI and immediately terminates.

#### Motivation for MVC

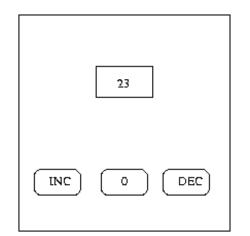
- We partition GUI applications using the MVC pattern so that new views can potentially be created without changing the logic (model) of the underlying application.
- This is a specific example of the general design concept called *de-coupling*: partition an application into independent components that interact only through explicitly declared interfaces.
- In the Laundry program, we collapsed the model and view into a single program unit for the sake of brevity but we lost flexibility (changing view components, multiple view components) as a result.

#### Example of Model with Multiple Views



Click Counter Example (Sections 3.1.2 – 3.1.4)

- Counter is initialized to 0
- Possible actions
  - INC --- increment (active when value < MAX)</li>
  - DEC --- decrement (active when value > 0)
  - ZERO --- reset (active when value > 0)



## init() method in Controller Class: note use of anonymous inner classes ...

```
counter = new ClickCounter();
view = new ClickCounterView(this); view.setMinimumState();
view.setValueDisplay(counter.toString());
view.addIncListener(new ActionListener() {
           public void actionPerformed(ActionEvent event) {
               if (counter.isAtMaximum()) return;
               if (counter.isAtMinimum()) view.setCountingState();
               counter.inc(); view.setValueDisplay(counter.toString());
               if (counter.isAtMaximum()) view.setMaximumState();
           }
    });
view.addDecListener(new ActionListener() {
           public void actionPerformed(ActionEvent event) {
               if (counter.isAtMinimum()) return;
               if (counter.isAtMaximum()) view.setCountingState();
               counter.dec(); view.setValueDisplay(counter.toString());
               if (counter.isAtMinimum()) view.setMinimumState();
           }
    });
view.addResetListener(new ActionListener() {
           public void actionPerformed(ActionEvent event) {
               counter.reset(); view.setMinimumState();
           }
```

# ... which are more robust than use of naming conventions

Event	Listener	Adapter
ActionEvent	ActionListener	
ComponentEvent	ComponentListener	ComponentAdapter
FocusEvent	FocusListener	FocusAdapter
KeyEvent	KeyListener	KeyAdapter
MouseEvent	MouseListener	MouseAdapter
	MouseMotionListener	MouseMotionAdapter
WindowEvent	WindowListener	WindowAdapter
ItemEvent	ItemListener	
TextEvent	TextListener	

## Example of using naming convention instead of anonymous inner class (Don't do this!)

```
public class Util {
  public static ComponentListener
       createComponentListener(int width, int height) {
       return new MyComponentListener(width, height);
   }
  private static class MyComponentListener extends ComponentAdapter {
       private int width, height;
       public MyComponentListener(int w, int h) { width = w; height = h; }
       public void componentResized(ComponentEvent e) {
           Component c = e.getComponent();
           if (c.getWidth() < width || c.getHeight() < height) {
              c.setSize(Math.max(width, c.getWidth()),
                             Math.max(height, c.getHeight()));
           }
   } // MyComponentListener
}
```

#### Parallelism and Concurrency Challenges in GUI's

- <u>Problem 1</u>: GUI can become unresponsive if an event takes a long time to process
- <u>Solution:</u> execute time-consuming part of event handler in a separate (background) thread, but this raises the issue of thread interference (race conditions) within the GUI.
- <u>Problem 2:</u> Interference (race conditions) between main thread and GUI's event dispatch thread
- <u>Solution:</u> terminate main thread (the controller) after starting GUI.
- <u>Problem 3:</u> GUI framework does not show improved performance on multicore processors
- <u>Solution:</u> build a multithreaded GUI framework (challenging problem because of potential thread interference!)

# Example of long-running task with user feedback in GUI (3 levels of anonymous inner classes!)

```
private void longRunningTaskWithFeedback() {
 button.addActionListener(new ActionListener() {
   public void actionPerformed(ActionEvent e) {
      button.setEnabled(false);
       label.setText("busy");
       new Thread(new Runnable() {
         public void run() {
           try { /* Do big computation */ }
           finally {
             GuiExecutor.instance().execute(
               new Runnable() {
                 public void run() {
                   button.setEnabled(true);
                   label.setText("idle");
                 }}); // Runnable for GuiExecutor
           }}).start(); // Runnable for new Thread
    }}); // ActionListener
```

} // Source: http://www.javaconcurrencyinpractice.com/listings/ListenerExamples.java

Note: GuiExecutor is available as open source code from the above site, but is NOT part of the Java Concurrent utilities library. COMP 211, Spring 2010

#### Parallel Programs vs. Concurrent Programs

- Both terms are often used interchangeably, but there is an informal and useful distinction ...
- A parallel program is one for which there is a "naturally equivalent" sequential program
  - Motivation for parallelism is to obtain improved performance on parallel processor
- A concurrent program is one which deals with "intrinsically distributed" entities
  - Motivation for parallelism/concurrency comes from application domain, *e.g.*, asynchronous GUI threads, an airline reservation system.

Confusing distinction when both kinds of programs are implemented in same language

- Same language constructs (*e.g.*, threads, locks) used in both cases for very different purposes
- Concurrent programs need these capabilities even when computers are single-core
  - Origin of a number of low-level concurrency primitives in system software and hardware

#### More Complex GUIs

- In some cases the model must be aware of the GUI, e.g., DrJava or a game playing program.
- The model includes an object supporting interface with limited GUI functionality. In some sense, this GUI interface is part of the API of the model. The model must include an operation (*e.g.*, a constructor or subsequent initializer method) that takes an argument of GUI interface type.
- The GUI interface should be developed as part of the model and include only what the model needs.
   COMP 211, Spring 2010