COMP 322: Fundamentals of Parallel Programming

Lecture 6: Memory Models, Atomic Variables

Vivek Sarkar

Department of Computer Science, Rice University

vsarkar@rice.edu

https://wiki.rice.edu/confluence/display/PARPROG/COMP322



Acknowledgments for Today's Lecture

- "Introduction to Concurrent Programming in Java", Joe Bowbeer, David Holmes, OOPSLA 2007 tutorial slides
 - —Contributing authors: Doug Lea, Brian Goetz
 - —Contributing authors: Doug Lea, Tim Peierls, Brian Goetz
- "Engineering Fine-Grained Parallelism Support for Java 7", Doug Lea, July 2010
- "Java Concurrency in Practice", Brian Goetz with Tim Peierls, Joshua Bloch, Joseph Bowbeer, David Holmes and Doug Lea. Addison-Wesley, 2006.



Goals for Today's Lecture

- Data Race Semantics and Memory Consistency Models
- Java's atomic integer classes (AtomicInteger, AtomicLong)



Data Races are usually Errors, but not always

Example of Data Race Error

```
    for ( p = first; p != null; p = p.next)
    async p.x = p.y + p.z;
    for ( p = first; p != null; p = p.next)
    sum += p.x;
```

- Example of intentional (benign) data race
 - Search algorithm that returns any match (need not be the first match)

```
    static int index = -1; // static field
    . . . .
    finish for (int i = 0; i <= N - M; i++) async {</li>
    for (j = 0; j < M; j++)</li>
    if (text[i+j] != pattern[j]) break;
    if (j == M) index = i; // found at offset i
    }
```

In both cases, the semantics of data races still needs to be fully specified



Semantics of Data Races

Example HJ program:

```
Task T1 Task T2
1. p.x = 0; q = p;
2. async p.x = 1; // Task T1
                                                  p.x=1; p.x=2;
3. async p.x = 2; // Task T2
4. async { // Task T3
5.
    System.out.println("First read = " + p.x);
  System.out.println("Second read = " + p.x); Task T3 Task T4
6.
7.
    System.out.println("Third read = " + p.x)
                                                    ...=p.x; ...=p.x;
8. }
                                                    ...=p.x; ...=q.x;
9. async { // Task T4
                                                   ...=p.x; ...=p.x;
    System.out.println("First read = " + p.x);
10.
                                                Can the following values be
11.
    System.out.println("Second read = " + q.x);
                                                printed by tasks T3 & T4?
12.
    System.out.println("Third read = " + p.x);
13.}
                                                T3: 0, 0, 0
                                                T4: 1, 2, 1
```

Program Order != Reality, for Racy Programs

- Programmer's view:
 - —Everything happens in the order I indicate through the code statements that I write
- Reality (JVM/compiler & hardware processor):
 - -Everything happens in whatever order yields best performance, so long as the program(mer) can't tell the difference
- For data-race-free programs
 - -Program order can't be distinguished from actual order
- For "racy" programs
 - -Different tasks can see different actions in memory

At different times

In different orders



Memory Consistency Models

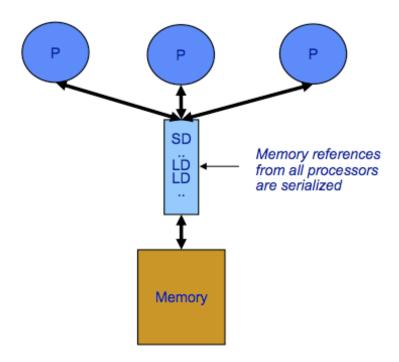
- A memory consistency model, or <u>memory model</u>, is the part of a programming language specification that defines what write values a read may see in the presence of data races.
- We will briefly introduce three memory models, and discuss them in more detail later in the course
 - Sequential Consistency (SC)
 - Suitable for specifying semantics at the hardware and OS levels *
 - Java Memory Model (JMM)
 - Suitable for specifying semantics at application thread level *
 - Habanero Java Memory Model (HJMM)
 - Suitable for specifying semantics at application task level *

JMM SC

* This is your instructor's opinion. Memory models are a very controversial topic in parallel programming!



Sequential Consistency Memory Model

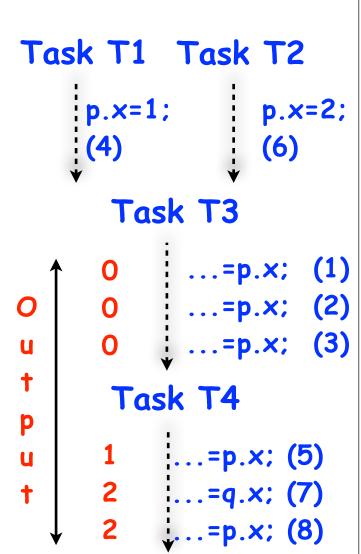


[Lamport] "A multiprocessor system is sequentially consistent if the result of any execution is the same as if the operations of all processors were executed in some sequential order, and the operations of each individual processor appear in this sequence in the order specified by the program"



Sequential Consistency (SC) Memory Model

- SC constrains all memory operations across all tasks
 - Write → Read
 - Write → Write
 - Read → Read
 - Read → Write
- Simple model for reasoning about data races at the hardware level, but may lead to counter-intuitive behavior at the application level e.g.,
 - A programmer may perform modular code transformations for software engineering reasons without realizing that they are changing the program's semantics





Consider a "reasonable" code transformation performed by a programmer

Example HJ program:

```
1. p.x = 0; q = p;
2. async p.x = 1; // Task T1
3. async p.x = 2; // Task T2
4. async { // Task T3
   System.out.println("First read = " + p.x);
5.
  System.out.println("Second read = " + p.x);
6.
7.
  System.out.println("Third read = " + p.x)
8. }
9. async { // Task T4
     // Assume programmer doesn't know that p=q
10.
11.
   int p x = p.x;
   System.out.println("First read = " + p x);
12.
13. System.out.println("Second read = " + q.x);
14. System.out.println("Third read = " + p x);
15.}
```

```
Task T1 Task T2
   p.x=1; p.x=2;
     Task T3
     Task T4
        ...=p_x; (5)
    2 ...=q.x; (7)
        ...=p_x; (8)
```



Consider a "reasonable" code transformation performed by a programmer

Example HJ program:

```
1. p.x = 0; q = p;
                                                 Task T1 Task T2
2. async p.x = 1; // Task T1
                                                      p.x=1;
                                                                   p.x=2;
3. async p.x =
                                                                     (6)
4. async / This reasonable code
    syst transformation resulted in
5.
                                                        Task T3
    sy\ an illegal output, under the
6.
7.
            SC model!
8. }
9. async { // Task T4
    // Assume programmer doesn't know that p=q
10.
11.
    int p x = p.x;
                                                        Task T4
12.
    System.out.println("First read = " + p x);
    System.out.println("Second read = " + q.x);
13.
                                                             ...=p_x; (5)
14.
    System.out.println("Third read = " + p \times);
                                                             ...=q.x; (7)
15.}
                                                             _...=p_x; (8)
```

The Java Memory Model (JMM) and the Habanero-Java Memory Model (HJMM)

- Conceptually simple:
 - Every time a variable is written, the value is added to the set of "most recent writes" to the variable
 - A read of a variable is allowed to return ANY value from this set
- The JMM defines the rules by which values in the set are removed
 - By using ordering relationships ("happens-before") similar to the Computation Graph to determine when a value must be overwritten
- HJMM has weaker ordering rules for HJ's "isolated" statements, compared to Java's "synchronized" blocks
 - —To be discussed later in the course
- Programmer's goal: through proper use of synchronization
 - —Ensure the absence of data races, in which case this set will never contain more than one value and SC, JMM, HJMM will all have the same semantics



Code Transformation Example

Example HJ program:

```
Task T1 Task T2
1. p.x = 0; q = p;
2. async p.x = 1; // Task T1
                                                     p.x=1;
                                                                  p.x=2;
3. async p.x =
4. async
5.
    sy/ This output is legal under
                                                        Task T3
    syl the JMM and HJMM!
6.
7.
    Syst
8. }
9. async { // Task T4
    // Assume programmer doesn't know that p=q
10.
11.
    int p x = p.x;
                                                        Task T4
12.
    System.out.println("First read = " + p x);
13.
    System.out.println("Second read = " + q.x);
                                                             ...=p_x; (5)
14.
    System.out.println("Third read = " + p \times);
                                                             ...=q.x; (7)
15.}
                                                             _...=p_x; (8)
```

Goals for Today's Lecture

- Data Race Semantics and Memory Consistency Models
- Java's atomic integer classes (AtomicInteger, AtomicLong)



Atomic Accesses

- An atomic action happens all at once
 - Subcomponents of one atomic action cannot be interleaved with subcomponents of another atomic action
- Reads and write for reference variables and primitives (except long and double) are atomic
- Basic safety guarantee: No "out-of-thin-air"
 values for references and primitives (except for long and double)
 - A read always returns a value written by some task, some time in the past



Why reads and writes on long/double values may be non-atomic

```
1. long x; // upper = lower = 0
2. async { x = 1L << 32 + 1L; } // lower=1; upper=1;
3. async { x = 2L << 32 + 2L; } // lower=2; upper=2;
4. async { System.out.println(x); }
5. // Possible output value includes
6. // 1L << 32 + 2L (lower=2, upper=1)
              32 bits
                                  32 bits
                                   lower
              upper
                        64 bits
```



Implementing Shared Counters

- There are many algorithms in which parallel tasks need to atomically increment a shared counter
 - -Challenge: an increment (x = x+1) consists of a read and a write
 - —Even if the read and write are individually atomic, the increment operation is not
- Java provides a library of "atomic variables" for which each individual method can be assumed to be an atomic operation
- Atomic operations can be safely invoked on parallel tasks, but they may increase the critical path length of your parallel program
 - -Not a problem if the remaining parallel (non-atomic) work is large



java.util.concurrent library

- Atomic variables
 - Efficient implementations of special-case patterns of isolated statements
- Concurrent Collections:
 - Queues, blocking queues, concurrent hash map, ...
 - Data structures designed for concurrent environments
- Executors, Thread pools and Futures
 - Execution frameworks for asynchronous tasking
- Locks and Conditions
 - More flexible synchronization control
 - Read/write locks
- Synchronizers: Semaphore, Latch, Barrier, Exchanger, Phaser
 - Tools for thread coordination
- WARNING: only a small subset of the full java.util.concurrent library can safely be used in HJ programs
 - Atomic variables are part of the safe subset
 - We will study the full library later this semester as part of Java Concurrency



java.util.concurrent.atomic.AtomicInteger

Constructors

- new AtomicInteger()
 - Creates a new AtomicInteger with initial value 0
- new AtomicInteger(int initialValue)
 - Creates a new AtomicInteger with the given initial value
- Selected methods
 - int addAndGet(int delta)
 - Atomically adds delta to the current value of the atomic variable, and returns the new value
 - int getAndAdd(int delta)
 - Atomically returns the current value of the atomic variable, and adds delta to the current value
- Similar interfaces available for LongInteger
 - —No worry about lower/upper half issues when using a LongInteger atomic variable



Summing Values from Multiple Async's in same Finish Scope

- With ArraySum, you learned how to sum an array to a single value
- How can we perform a sum on values generated by dynamic async statements?
- Example 1: compute sum of elem values from async tasks in a loop

```
finish while (...)
async { ...; elem = ...; ...; }
```

 Example 2: compute sum of elem values from async tasks in a recursive method

```
void visit(...)
{ ...; elem = ...; async visit(...); ...; }
... finish visit(...); ...
```



Solution for Examples 1 and 2 using AtomicInteger

```
import java.util.concurrent.atomic.AtomicInteger;
2. // Example 1: compute sum from async tasks in a loop
3. AtomicInteger a1 = new AtomicInteger();
     finish while(...)
5.
      async { ...; elem = ...; a1.addAndGet(elem); ...; }
6. // Example 2: compute sum in a recursive method
7. AtomicInteger a2 = new AtomicInteger();
8. void visit(...)
9. { ...; elem = ...; a2.addAndGet(elem);
   async visit(...); ...;
10.
11. }
12. ... finish visit(...); ...
```



Work-Sharing Pattern using AtomicInteger

```
import java.util.concurrent.atomic.AtomicInteger;
2.
   . . .
   String[] X = ...; int numTasks = ...;
   AtomicInteger a = new AtomicInteger();
5.
  . . .
   finish for (int i=0; i<numTasks; i++ )</pre>
    async {
7.
       do {
8.
9.
          int j = a.getAndAdd(1);
10.
          // can also use a.getAndIncrement()
11.
          if (j >= X.length) break;
12.
           . . . // Process X[j]
13.
      } while (true);
   } // finish-for-async
14.
```



Solution Counting Pattern using AtomicInteger

```
1.
    import java.util.concurrent.atomic.AtomicInteger;
2.
    AtomicInteger count = new AtomicInteger();
3.
    finish nqueens kernel(new int[0], 0);
5.
    . . .
6.
    void nqueens kernel(int [] a, int depth) {
7.
      if (size == depth) count.addAndGet(1);
8.
      else
        /* try each possible position for queen at depth */
9.
        for (int i = 0; i < size; i++) async {
10.
          /* allocate a temporary array and copy array a into it */
11.
          int [] b = new int [depth+1];
12.
13.
          System.arraycopy(a, 0, b, 0, depth);
         b[depth] = i;
14.
          if (ok(depth+1,b)) nqueens kernel(b, depth+1);
15.
        } // for-async
16.
17. } // nqueens kernel()
```



java.util.concurrent library

- Atomic variables
 - Efficient implementations of special-case patterns of isolated statements
- Concurrent Collections:
 - Queues, blocking queues, concurrent hash map, ...
 - Data structures designed for concurrent environments
- Executors, Thread pools and Futures
 - Execution frameworks for asynchronous tasking
- Locks and Conditions
 - More flexible synchronization control
 - Read/write locks
- Synchronizers: Semaphore, Latch, Barrier, Exchanger
 - Tools for thread coordination
- <u>WARNING</u>: only a small subset of the full java.util.concurrent library can safely be used in HJ programs
 - Atomic variables are part of the safe subset
 - We will study the full library later this semester as part of Java Concurrency

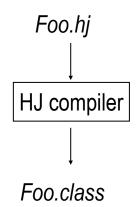


Why this warning?

HJ Compilation and Execution Environment

DrHJ IDE (optional)

hjc Foo.hj



HJ source program --- must contain a class named Foo with a public static void main(String[] args) method

HJ compiler translates Foo.hj to Foo.class, and inserts calls to HJ runtime as needed

hj -places m:n Foo

HJ Runtime Environment = JRE + HJ libraries + HJ Multithreaded Runtime

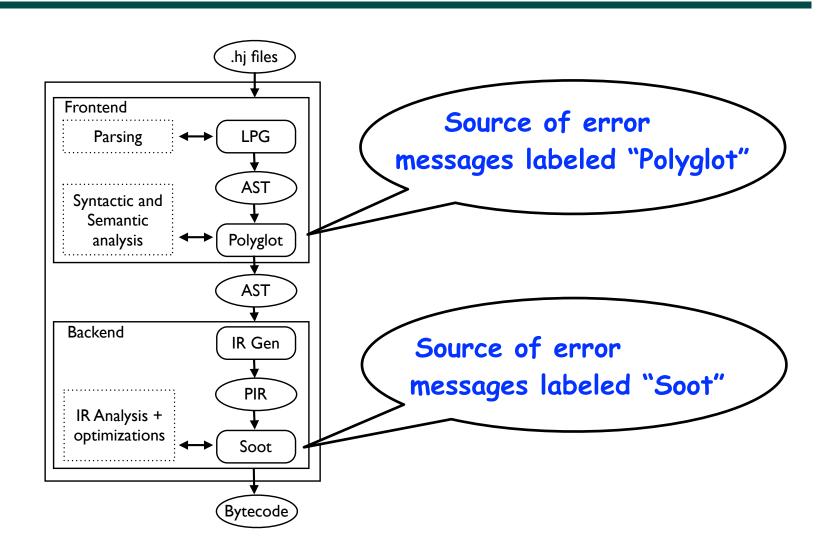
HJ runtime allocates m*n worker threads across m "places" (default values: m = 1 place, n = # hardware cores/threads)

HJ Program Output

Data Race Detection Output, HJ Computation Graph, HJ Abstract Performance Metrics (all enabled by appropriate options)

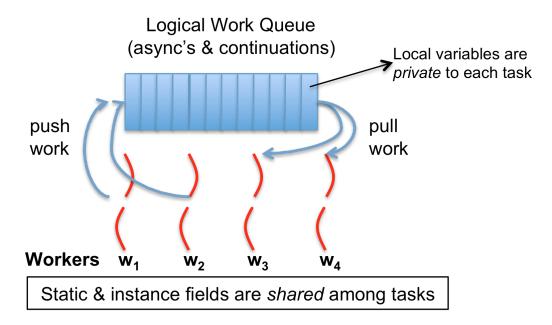


Under the hood look at the HJ Compiler





Scheduling HJ tasks on processors in a parallel machine



- HJ runtime creates a small number of worker threads, typically one per core
- Workers push async's and/or "continuations" into a logical work queue
 - when an async operation is performed
 - when an end-finish operation is reached
- Workers pull task/continuation work item when they are idle



Continuations

- A continuation is one of two kinds of program points
 - —The point in the parent task immediately following an async
 - —The point immediately following an end-finish
- Continuations are also referred to as task-switching points
 - -Program points at which a worker may switch execution between different tasks

```
1.finish { // F1

2. async A1;

3. finish { // F2

4. async A3;

5. async A4;

6. }

7. S5;
```



History of the Habanero-Java Language

- New pedagogic language and implementation developed at Rice since 2007
 - Derived from Java-based version of X10 language (v1.5) in 2007
 - X10 language has evolved significantly since then
 - Habanero-Java (HJ) is currently an extension of Java 1.4
 - All Java 5 & 6 libraries and classes can be called from HJ programs
 - Front-end support for Java 5 constructs (notably, generics) in progress
 - HJ compiler generates Java classfiles that execute with HJ runtime on a standard JRE
- HJ's parallel extensions are focused on mid-level task parallelism
 - 1. Dynamic task creation & termination: future, async, finish, force, forall, foreach
 - 2. Mutual exclusion and isolation; isolated
 - 3. Collective and point-to-point synchronization: phaser, next
 - 4. Locality control --- task and data distributions: places, here
- Sequential HJ extensions added for convenience
 - extern, point, region, pointwise for, complex32 and complex64 data types, array views
- Habanero-C and Habanero-Scala are under development with similar constructs

