#### **COMP 322: Fundamentals of Parallel Programming**

### Lecture 15: Point-to-Point Synchronization with Phasers

Mack Joyner mjoyner@rice.edu

http://comp322.rice.edu



### Worksheet #14: Data Driven Futures

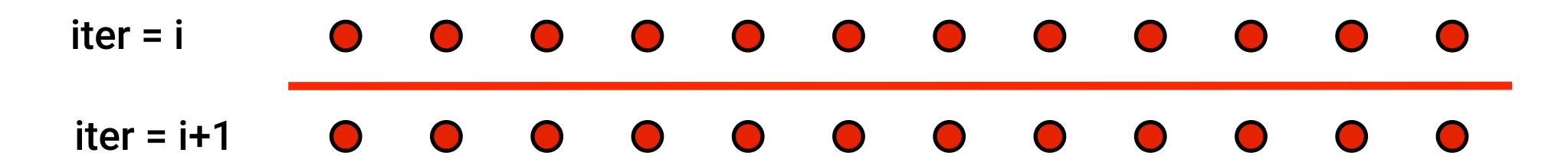
For the example below, will reordering the five async statements change the meaning of the program (assuming that the semantics of the reader/writer methods depends only on their parameters)? If so, show two orderings that exhibit different behaviors. If not, explain why not.

No, reordering the asyncs doesn't change the meaning of the program. Regardless of the order, Task 3 will always wait on Task 1. Task 5 will always wait on Task 2. Task 4 will always wait on both Task 1 and 2.

```
    DataDrivenFuture left = new DataDrivenFuture();
    DataDrivenFuture right = new DataDrivenFuture();
    finish {
    async await(left) leftReader(left); // Task3
    async await(right) rightReader(right); // Task5
    async await(left,right)
    bothReader(left,right); // Task4
    async left.put(leftWriter()); // Task1
    async right.put(rightWriter()); // Task2
    }
```



# Barrier vs Point-to-Point Synchronization in One-Dimensional Iterative Averaging Example



**Barrier synchronization** 

Point-to-point synchronization

Question: when can the point-to-point computation graph result in a smaller CPL than the barrier computation graph?



### Phasers: a unified construct for barrier and point-to-point synchronization

- HJ phasers unify barriers with point-to-point synchronization
  - Inspiration for java.util.concurrent.Phaser
- Previous example motivated the need for "point-to-point" synchronization
  - With barriers, phase i of a task waits for all tasks associated with the same barrier to complete phase i-1
  - With phasers, phase i of a task can select a subset of tasks to wait for
- Phaser properties
  - —Support for barrier and point-to-point synchronization
  - —Support for dynamic parallelism --- the ability for tasks to drop phaser registrations on termination (end), and for new tasks to add phaser registrations (async phased)
  - -A task may be registered on multiple phasers in different modes



## Simple Example with Four Async Tasks and One Phaser

```
finish (() -> {
     ph = newPhaser(SIG_WAIT); // mode is SIG_WAIT
2.
     asyncPhased(ph.inMode(SIG), () -> {
3.
       // A1 (SIG mode)
4.
       doA1Phase1(); next(); doA1Phase2(); });
5.
     asyncPhased(ph.inMode(SIG_WAIT), () -> {
6.
       // A2 (SIG_WAIT mode)
7.
       doA2Phase1(); next(); doA2Phase2(); });
8.
     asyncPhased(ph.inMode(HjPhaserMode.SIG_WAIT), () -> {
9.
       // A3 (SIG_WAIT mode)
10.
       doA3Phase1(); next(); doA3Phase2(); });
11.
     asyncPhased(ph.inMode(HjPhaserMode.WAIT), () -> {
12.
       // A4 (WAIT mode)
13.
       doA4Phase1(); next(); doA4Phase2(); });
14.
    });
```



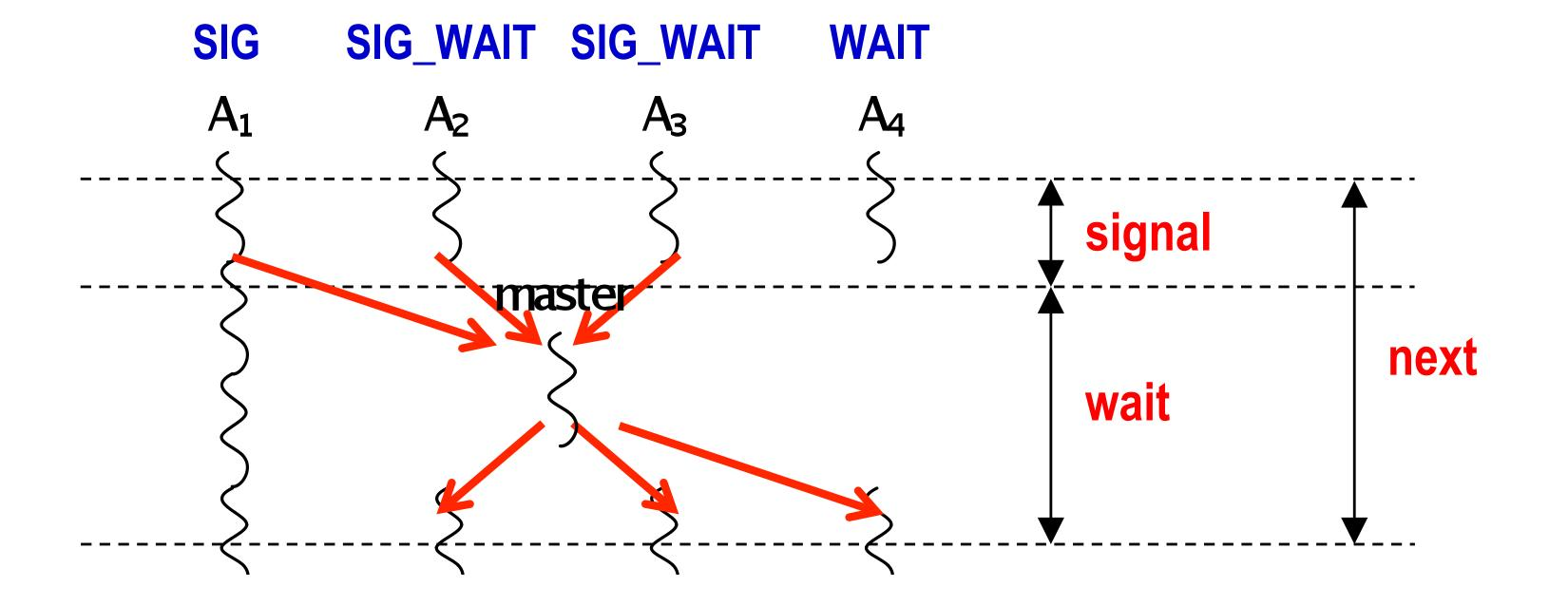
## Computation Graph Schema Simple Example with Four Async Tasks and One Phaser

#### Semantics of next depends on registration mode

SIG\_WAIT: next = signal + wait

SIG: next = signal

WAIT: next = wait





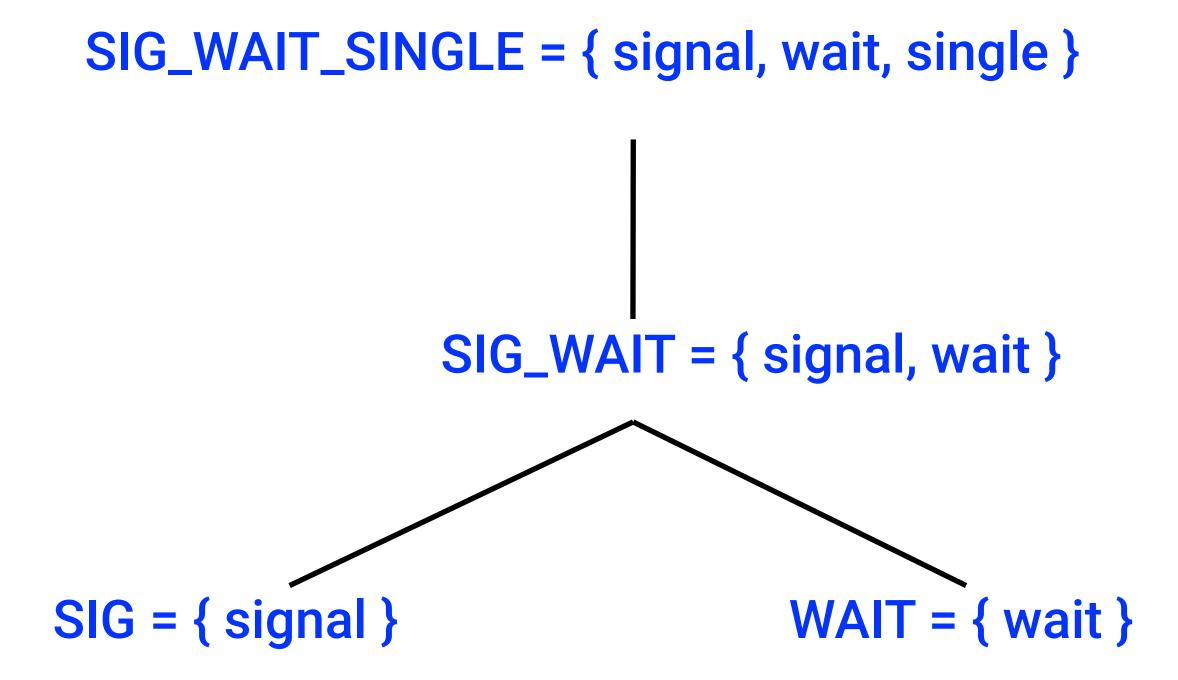
## Summary of Phaser Construct

- Phaser allocation
  - HjPhaser ph = newPhaser(mode);
    - Phaser ph is allocated with registration mode
    - Phaser lifetime is limited to scope of Immediately Enclosing Finish (IEF)
- Registration Modes
  - HjPhaserMode.SIG, HjPhaserMode.WAIT,
     HjPhaserMode.SIG\_WAIT, HjPhaserMode.SIG\_WAIT\_SINGLE
    - NOTE: phaser WAIT is unrelated to Java wait/notify (which we will study later)
- Phaser registration
  - asyncPhased (ph<sub>1</sub>.inMode(<mode<sub>1</sub>>), ph<sub>2</sub>.inMode(<mode<sub>2</sub>>), ... () -> <stmt> )
    - Spawned task is registered with ph<sub>1</sub> in mode<sub>1</sub>, ph<sub>2</sub> in mode<sub>2</sub>, ...
    - Child task's capabilities must be subset of parent's
    - asyncPhased <stmt> propagates all of parent's phaser registrations to child
- Synchronization
  - next();
    - Advance each phaser that current task is registered on to its next phase
    - Semantics depends on registration mode
    - Barrier is a special case of phaser, which is why next is used for both



## Capability Hierarchy

A task can be registered in one of four modes with respect to a phaser:
 SIG\_WAIT\_SINGLE, SIG\_WAIT, SIG, or WAIT. The mode defines the set of capabilities —
 signal, wait, single — that the task has with respect to the phaser. The subset relationship
 defines a natural hierarchy of the registration modes. A task can drop (but not add)
 capabilities after initialization.



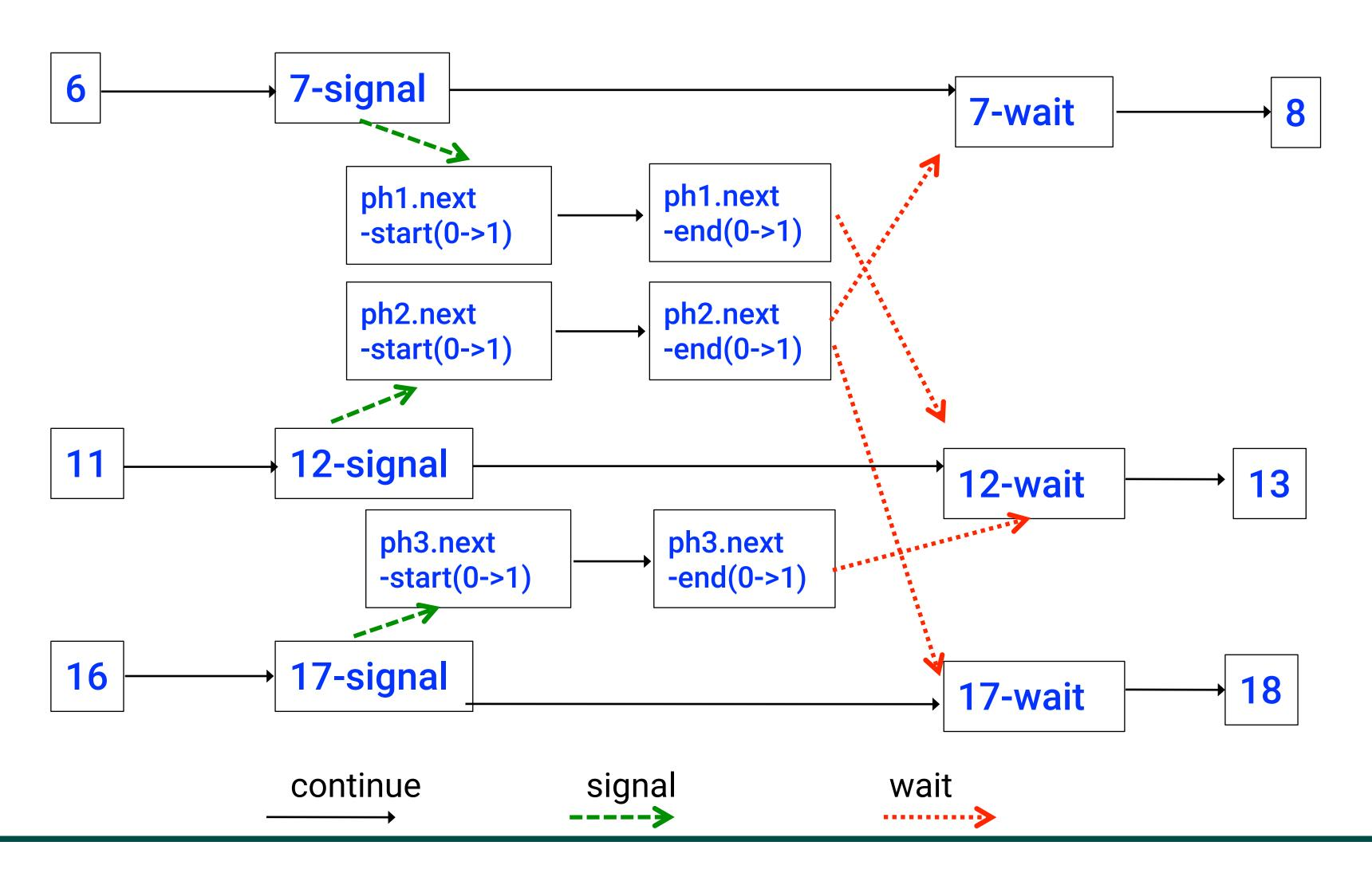


## Left-Right Neighbor Synchronization (with m=3 tasks)

```
1.finish(() -> { // Task-0
     final HjPhaser ph1 = newPhaser(SIG_WAIT);
     final HjPhaser ph2 = newPhaser(SIG WAIT);
     final HjPhaser ph3 = newPhaser(SIG_WAIT);
4.
5.
     asyncPhased(ph1.inMode(SIG),ph2.inMode(WAIT),
6.
      () -> { doPhase1(1);
         next(); // signals ph1, waits on ph2
8.
         doPhase2(1);
9.
     }); // Task T1
10.
     asyncPhased(ph2.inMode(SIG),ph1.inMode(WAIT),ph3.inMode(WAIT),
       () -> { doPhase1(2);
11.
12.
          next(); // signals ph2, waits on ph3
13.
          doPhase2(2);
      }); // Task T2
14.
      asyncPhased(ph3.inMode(SIG),ph2.inMode(WAIT),
15.
     () -> { doPhase1(3);
16.
          next(); // signals ph3, waits on ph2
17.
          doPhase2(3);
18.
19. }); // Task T3
20.}); // finish
```



# Computation Graph for m=3 example (without async-finish nodes and edges)



10

## forallPhased barrier is just an implicit phaser!

```
1. forallPhased(iLo, iHi, (i) -> {
2. S1; next(); S2; next();{...}
3. });
is equivalent to
1. finish(() -> {
2. // Implicit phaser for forall barrier
   final HjPhaser ph = newPhaser(SIG_WAIT);
    forseq(iLo, iHi, (i) -> {
5.
     asyncPhased(ph.inMode(SIG_WAIT), () -> {
6.
      S1; next(); S2; next();{...}
7. }); // next statements in async refer to ph
8. });
```

