COMP 322: Fundamentals of Parallel Programming

COMP 322

Lecture 29: Introduction to the Message Passing Interface (MPI) (Start of Module 3 on Distribution and Locality)

- Mack Joyner mjoyner@rice.edu
- http://comp322.rice.edu



Acknowledgements for Today's Lecture

- "Principles of Parallel Programming", Calvin Lin & Lawrence Snyder -Includes resources available at http://www.pearsonhighered.com/educator/academic/product/ <u>0,3110,0321487907,00.html</u>
- "Parallel Architectures", Calvin Lin —Lectures 5 & 6, CS380P, Spring 2009, UT Austin
- Anshul Gupta, George Karypis, and Vipin Kumar, Addison-Wesley, 2003

<u>http://www-users.cs.umn.edu/~karypis/parbook/Lectures/AG/chap6_slides.pdf</u>

7600, Spring 2009, LSU

<u>http://www.cct.lsu.edu/csc7600/coursemat/index.html</u>

- mpiJava home page: <u>http://www.hpjava.org/mpiJava.html</u>
- MPI lectures given at Rice HPC Summer Institute 2009, Tim Warburton, May 2009

• Slides accompanying Chapter 6 of "Introduction to Parallel Computing", 2nd Edition, Ananth Grama,

• MPI slides from "High Performance Computing: Models, Methods and Means", Thomas Sterling, CSC



Organization of a Shared-Memory Multicore Symmetric Multiprocessor (SMP)

Memory hierarchy for a single Intel Xeon (Nehalem) Quad-core processor chip

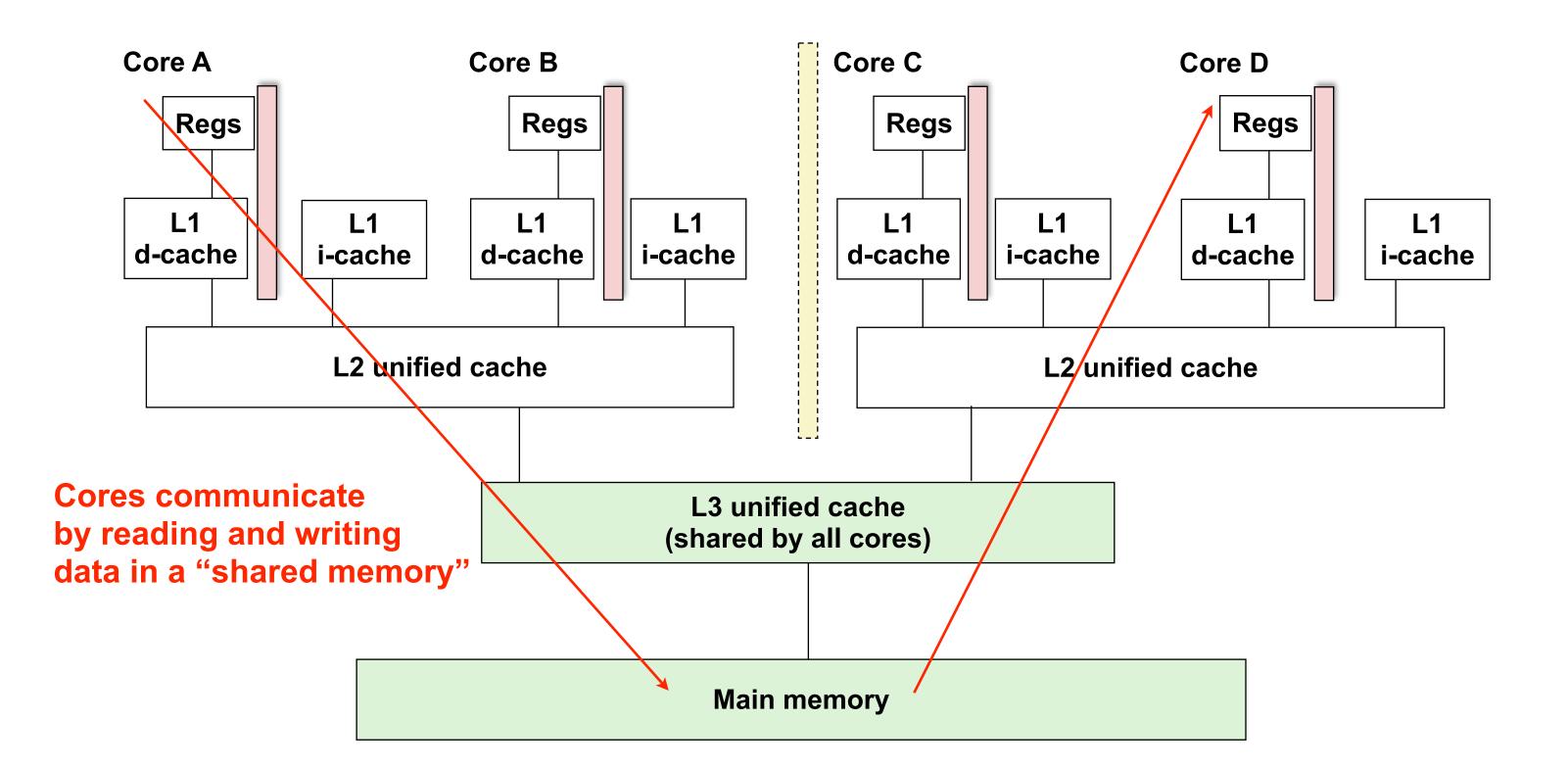


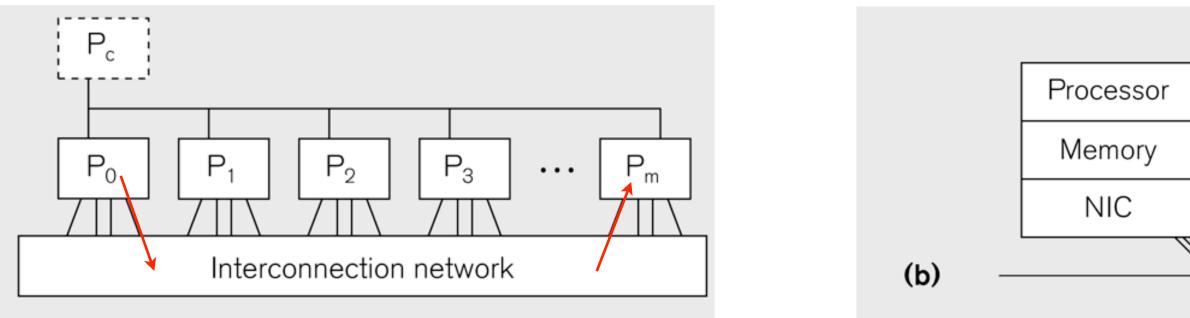


Figure (a)

- Host node (P_c) connected to a cluster of processor nodes ($P_0 \dots P_m$)
- Processors P₀ ... P_m communicate via an interconnection network which could be standard TCP/IP (e.g., for Map-Reduce) or specialized for high performance communication (e.g., for scientific computing)
- Figure (b)
- Each processor node consists of a processor, memory, and a Network Interface Card (NIC) connected to a router node (R) in the interconnect

(a)

Processors communicate by sending messages via an interconnect









Message Passing for Distributed-Memory Multiprocessors

- The logical view of a machine supporting the message-passing paradigm consists of p processes, each with its own exclusive address space, that are capable of executing on different nodes in a distributed-memory multiprocessor
 - 1. Each data element must belong to one of the partitions of the space; hence, data must be explicitly partitioned and placed.
 - 2. All interactions (read-only or read/write) require cooperation of two processes the process that has the data and the process that wants to access the data.
- These two constraints, while onerous, make underlying costs very explicit to the programmer.
- In this loosely synchronous ("bulk synchronous") model, processes synchronize infrequently to perform interactions.







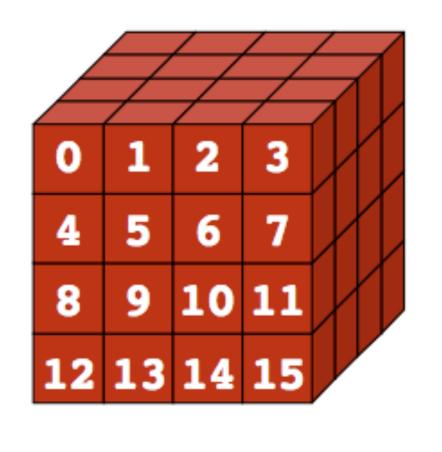
Data Distribution: Local View in Distributed-Memory Systems

Distributed memory

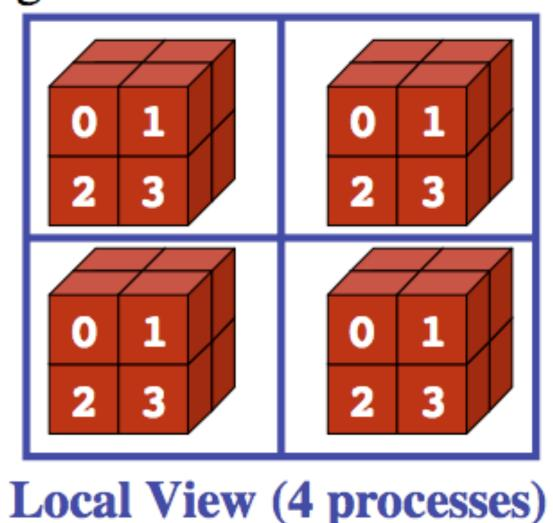
- Each process sees a local address space
- Processes send messages to communicate with other processes

Data structures

- Presents a Local View instead of Global View
- Programmer must make the mapping



Global View







- The Message Passing Interface (MPI) standard was designed to exploit high-performance interconnects
 - —MPI was standardized in the early 1990s by the MPI Forum—a substantial consortium of vendors and researchers
 - <u>http://www-unix.mcs.anl.gov/mpi</u>
 - Java support is available from a research project, mpiJava, developed at Indiana University 10+
 - -It is an API for communication between nodes of a distributed memory parallel computer —The original standard defines bindings to C and Fortran (later C++)
 - years ago

http://www.hpjava.org/mpiJava.html

• Most MPI programs are written using the single program multiple data (SPMD) model

MPI: The Message Passing Interface



- SPMD: Single Program Multiple Data
- Run the same program on P processing elements (PEs)
- Use the "rank" ... an ID ranging from 0 to (P-1) ... to determine what computation is performed on what data by a given PE

 \Rightarrow you can think of the rank as the index of an implicit foralls across all PEs

- Different PEs can follow different paths through the same code
- Convenient pattern for hardware platforms that are not amenable to efficient forms of dynamic task parallelism

—General-Purpose Graphics Processing Units (GPGPUs)

—Distributed-memory parallel machines

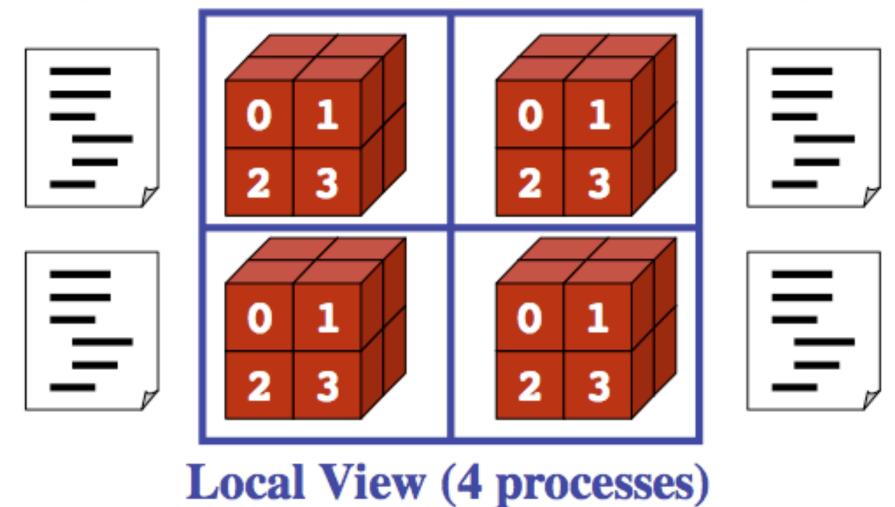
• Key design decisions --- how should data and computation be distributed across PEs?



Using Single Program Multiple Data model with a Local View

SPMD code

- Write one piece of code that executes on each processor



- Processors must communicate via messages for non-local data accesses
- with mpiJava

• Similar to communication constraint for actors — except that we allow hybrid combinations of task parallelism and actor parallelism in HJlib, but there is no integration (as yet) of HJlib or Java ForkJoin





- MPI.Init(args)
 - —initialize MPI in each process
- •MPI.Finalize()

-terminate MPI

•MPI.COMM WORLD.Size()

—number of processes in COMM WORLD communicator

• MPI.COMM WORLD.Rank()

—rank of this process in COMM WORLD communicator

• Note:

— COMM_WORLD is the default communicator that includes all N processes, and numbers them with ranks from 0 to N-1





	main() is implicit " process instance
1. import mpi.*;	"index va
2. class Hello {	
3. static public vo	<pre>id main(String[] args)</pre>
4. // Init() be	called before other MPI
5. MPI.Init(args);
$6. \qquad \text{int npes} = MP$	I.COMM_WORLD.Size()
7. int myrank =	<pre>MPI.COMM_WORLD.Rank() ;</pre>
8. System.out.pr	intln("My process number
9. MPI.Finalize(); // Shutdown and clear
10. }	
11.}	

Our First MPI Program (mpiJava)

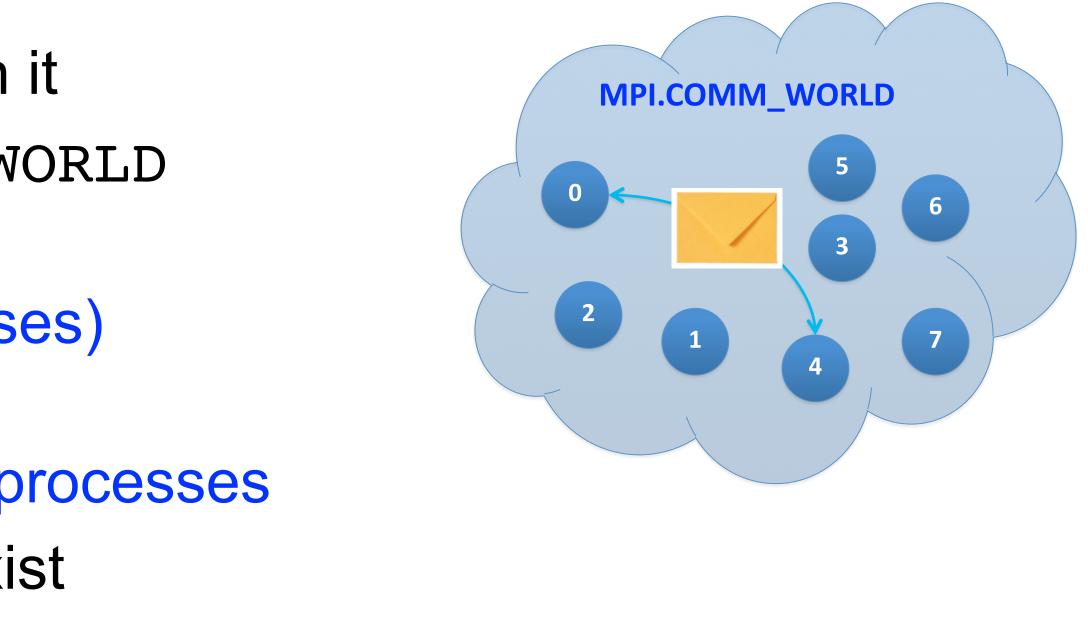
```
is enclosed in an
"forall" --- each
s runs a separate
e of main() with
variable" = myrank
```

```
I calls
```

```
er is " + myrank);
an-up
```



- Communicator is an internal object —Communicator registration is like phaser registration, except that MPI does not support dynamic creation of new processes in a communicator
- MPI programs are made up of communicating processes
- Each process has its own address space containing its own attributes such as rank, size
- MPI provides functions to interact with it
- Default communicator is MPI.COMM WORLD —All processes are its members —It has a size (the number of processes) —Each process has a rank within it —Can think of it as an ordered list of processes
- Additional communicator(s) can co-exist





Adding Send and Recv to the Minimal Set of MPI Routines

- MPI.Init(args)
 - —initialize MPI in each process
- •MPI.Finalize()

-terminate MPI

• MPI.COMM WORLD.Size()

—number of processes in COMM WORLD communicator

• MPI.COMM WORLD.Rank()

—rank of this process in COMM WORLD communicator

• MPI.COMM WORLD.Send()

—send message using COMM WORLD communicator

• MPI.COMM WORLD.Recv()

—receive message using COMM WORLD communicator

COMP 322, Spring 2021 (M.Joyner)

Pointtopoint communication



MPI Blocking Point to Point Communication: Basic Idea

- A very simple communication between two processes is: —process zero sends ten doubles to process one
- In MPI this is a little more complicated than you might expect
- Process zero has to tell MPI: -to send a message to process one -the entries of the message are of type double —the message has to be tagged with a label (integer number)
- Process one has to tell MPI:
 - —to receive a message from process zero -the entries of the message are of type double —the label that process zero attached to the message



- Send and Recv methods in Comm object: void Send(Object buf, int offset, int count, Status Recv(Object buf, int offset, int count,
- Both Send() and Recv() are <u>blocking</u> operations ==> potential for deadlock! — Send() waits for a matching Recv() from its dest rank with matching type and tag — Recv() waits for a matching Send() from its src rank with matching type and tag — The Recv() method also returns a Status value, discussed later.

Datatype type, int dest, int tag); Datatype type, int src, int tag);

• The arguments buf, offset, count, type describe the data buffer to be sent and received.

- Analogous to a phaser-specific next operation between two tasks registered in SIG_WAIT mode





```
1.import mpi.*;
2.class myProg {
3. public static void main( String[] args ) {
     int tag0 = 0; int tag1 = 1;
4.
     MPI.Init( args ); // Start MPI computation
5.
     if ( MPI.COMM WORLD.rank() == 0 ) { // rank 0 = sender
6.
       int loop[] = new int[1]; loop[0] = 3;
7.
       MPI.COMM_WORLD.Send( "Hello World!", 0, 12, MPI.CHAR, 1, tag0 );
8.
       MPI.COMM WORLD.Send( loop, 0, 1, MPI.INT, 1, tag1 );
9.
                                      // rank 1 = receiver
      } else {
10.
        int loop[] = new int[1]; char msg[] = new char[12];
11.
        MPI.COMM WORLD.Recv( msg, 0, 12, MPI.CHAR, 0, tag0 );
12.
        MPI.COMM_WORLD.Recv( loop, 0, 1, MPI.INT, 0, tag1 );
13.
        for ( int i = 0; i < loop[0]; i++ )</pre>
14.
          System.out.println( msg );
15.
16.
      }
      MPI.Finalize(); // Finish MPI computation
17.
18. }
19.}
Send() and Recv() calls are blocking operations
```



- Quiz for Unit 6 is due today at 11:59pm
- Quiz for Unit 7 is due Friday, April 16th at 11:59pm • Hw #4 (Checkpoint #1) is due by Monday, April 19th at 11:59pm



In the space below, indicate what values you expect the print statement in line 10 to output, assuming that the program is executed with two MPI processes.

```
1. int a[], b[];
2. . . .
3. if (MPI.COMM WORLD.rank() == 0) {
     MPI.COMM WORLD.Send(a, 0, 10, MPI.INT, 1, 1);
4.
     MPI.COMM WORLD.Send(b, 0, 10, MPI.INT, 1, 2);
5.
6. }
7. else {
     Status s2 = MPI.COMM WORLD.Recv(b, 0, 10, MPI.INT, 0, 2);
8.
      Status s1 = MPI.COMM WORLD.Recv(a, 0, 10, MPI INT, 0, 1);
9.
     System.out.println("a = " + a + "; b = " + b);
10.
11.}
12. ...
```

Worksheet #29: MPI send and receive



